www.ctouch.eu

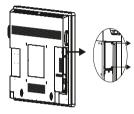


Quick start guide

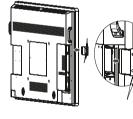


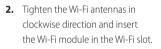
Quick start guide **WIFI MODULE**

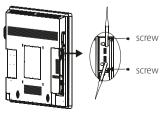




 Remove the screws and take the plate out. Keep the screws in a safe location, as you will need them later on.







3. Fasten the Wi-Fi module by turning the screws back in place.

For further information, please visit our help centre: support.ctouch.eu